



Contents

Introduction	▶ 2
Key figures	▶ 4
Licensing	▶ 5
Registers	► 10
Distribution	► 11
Funds	▶ 12

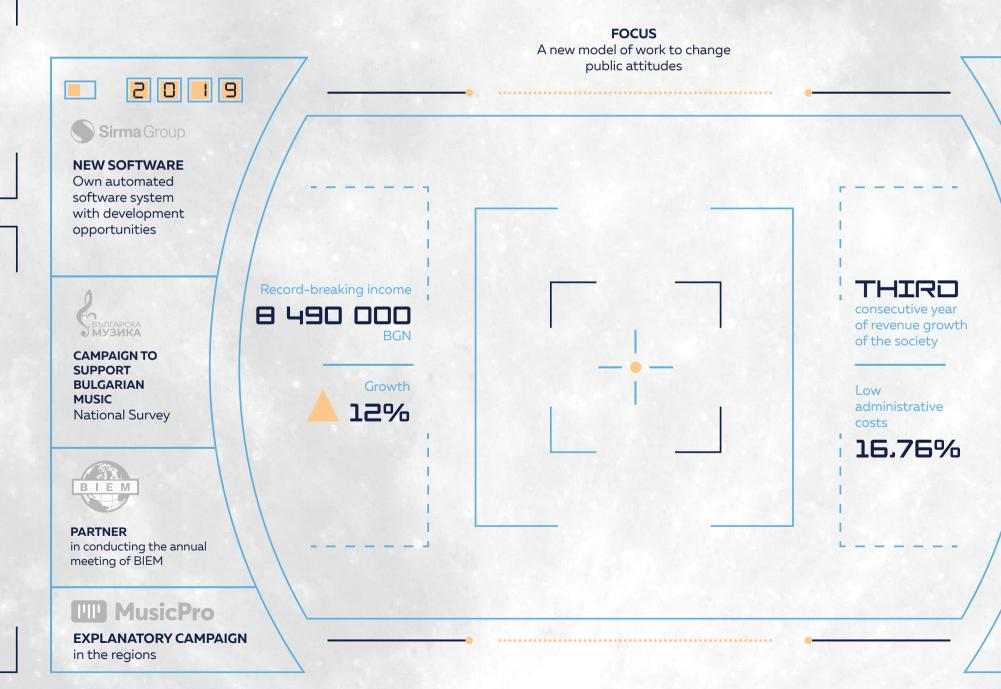
Let the music be with you...

AFTER 2019... WE ALLOW OURSELVES TO DREAM!

In 2019 Musiautor Team made huge strides towards developing and opening new perspectives for authors and publishers. The principled and long-term policy for building a competent and motivated team and partnerships is a major catalyst for new processes, vision, relationships and success.

OUR MISSION

Musicautor promotes and protects authors with the implementation of innovative practices in order to increase the remmuneration from the exploitation of their works. We believe that by meeting the current legal, licensing and technological standards in collective management of copyright we will be recognized as a reliable and trustworthy partner of authors, users, employees and related international organizations. Our team is aware of and takes the responsibility through its operation to be a factor for sustainable integration, validation and implementation of copyright in the value system of Bulgarian society.





Ivan Dimitrov Managing Director Musicautor



Successful legal ammendments

New simplified regime of proving the represented repertoire in court

Facilitated

inclusion of experts in the list of mediators at the Ministry of Culture, eliminating the possibility of blocking the process

Successful end of the case with BNR

A decision of the Supreme Administrative Court overturned the sanction of the Commission for Protection of Competition

CONTINUING...

• KEY FIGURES



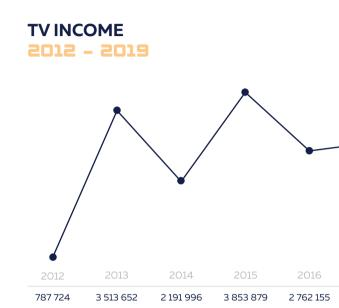
Income (BGN, without VAT)

Administrative costs (%)

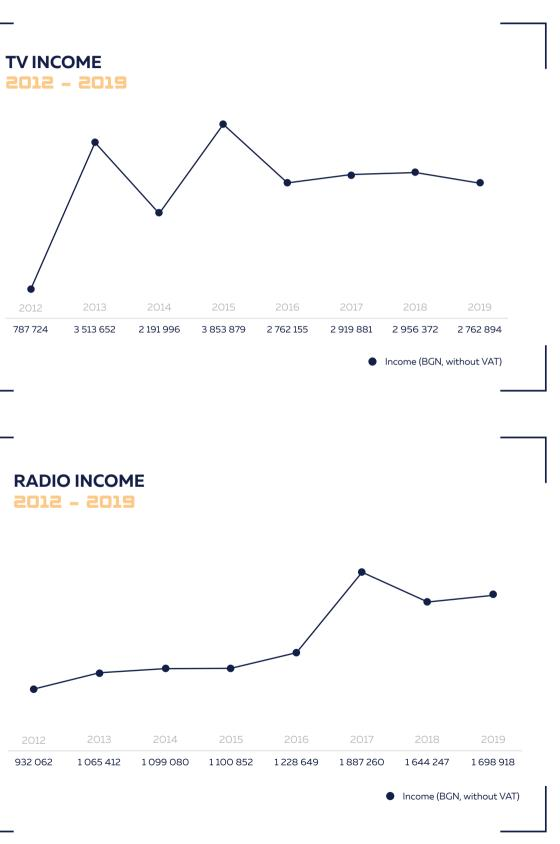
INCOME 2019 BREAKDOWN

Types of users	Report 2019	% of the forecast	Royalties	For agents	Adm. costs
Television	2 762 894	84%	2 210 315		552 579
Radio	1 698 918	87%	1 359 134		339784
Retransmission	1 095 279	142%	985 751		109 528
HoReCa	1 304 530	72%	978 398	195 680	130 453
Digital Rights	353 339	79%	318 005		35 334
Mechanical Rights	132 570	60%	112 685		19 886
Cinema	151 720	69%	128 962		22 758
Concerts	689 615	69%	551 692		137 923
Currency	301 405	100%	271 265		30 141
Total	8 490 270	85%	6 916 206	195 680	1 378 384

• All amounts are in BGN without VAT





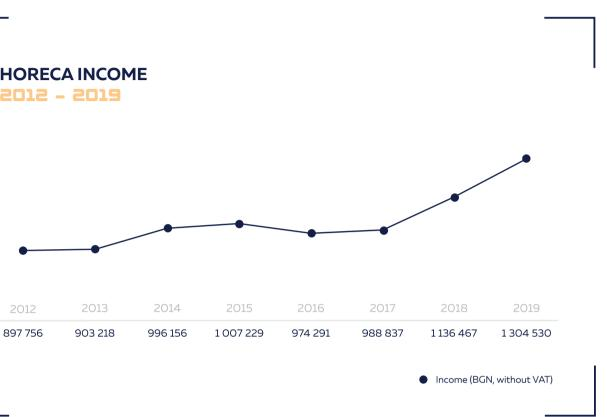


TVAND RADIO LICENSING

RETRANSMISSION LICENSING



HORECA INCOME 2012 - 2019

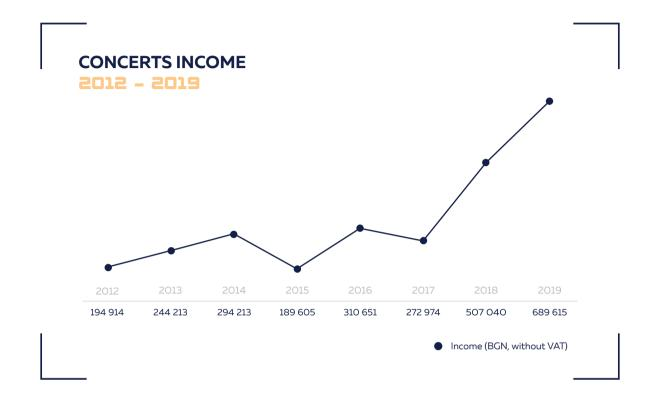


2012	2013	2014	2015	2016
897 756	903 218	996 156	1 007 229	974 291



HORECA LICENSING

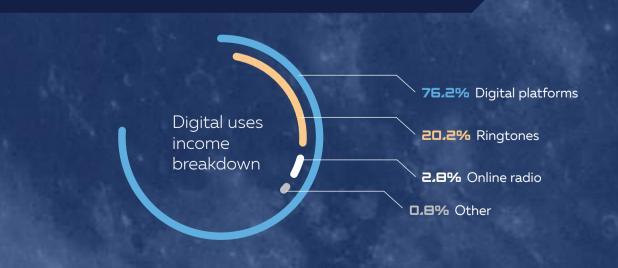
CONCERTS LICENSING



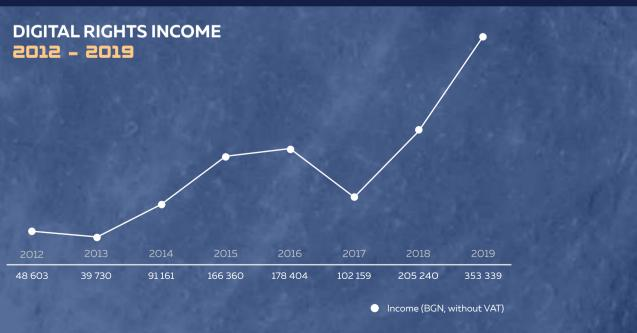
MECHANICAL RIGHTS INCOME 2012 - 2019



DIGITAL RIGHTS



2012 - 2019



■ I ANNUAL REPORT 2019

MECHANICAL RIGHTS



REGISTERS

LOCAL REPERTOIRE 2018 - 2019

	2019	2018
New member contracts	125 Authors: 124 Publishers: 1	96 Authors: 95 Publishers: 1
Sent to IPI database	125	96
New works registered by society members	2 999	3 142



In 2019 we continued working with the monitoring company BMAT, which studies the use of music repertoire by the media.

Musicautor provides ongoing assistance to its members in their work with the monitoring platform. During the year, 97 accounts of authors were created and 1205 works were entered the system.

Total of 545 member accounts are created and the uploaded works are 3300.

musit

In 2019, the team's efforts were focused on supporting the development of MUSICAUTOR's new software and building the database of the new system. Numerous tests of the various functionalities were performed - the modules for authors, works, CWR and contracts, films, mechanical rights, online panel, digital - ringtones, concerts, as well as the modules for distribution of the different types of rights.

We launched an automated update of the MUSIT database with the international database WID and IPI on a daily basis.

Thanks to the joint efforts of the MUSICAUTOR's team and Sirma Solutions, significant progress was made in the development of the new software and as a result we launched distributions of royalties from radio stations, televisions and concerts.

In the process of working on the new software, number of additional challenges had to be addressed, related to the changes in the distribution rules and tariffs of MUSICAUTOR, new standards and rules of CISAC and the publishers.

Fin dist Pro fro soc me

> Dis sist Dis sist

Dis /net amount in BGN/

ammount in the



DISTRIBUTION

DISTRIBUTION 2019

Finalized distributions	279
Processed reports from users and sociaties /within the mentioned above distributions/	525
Distributions to sister societies	41 дружества
Distributions to sister societies	27 дружества
Distributed amount	1 872 316



BALANCES, INCOMES AND EXPENSES OF MUSICAUTOR'S FUNDS

Balance on 01.01.2019 Revenues From distribution small rights 2018 From retransmission From concerts 2018 by resolution of	150 002 195 654 14 984	697 552 195 654	847 554 391 308	
From distribution small rights 2018 From retransmission From concerts 2018 by resolution of			391 308	
From retransmission From concerts 2018 by resolution of			391 308	
From concerts 2018 by resolution of	14 984	14 00 4		
		14 984	29 968	
The General Assembly in June 2017	24 046	24 046	48 092	
Amounts recovered from the reserve		180 000	180 000	
Total revenues	234 684	414 684	649 368	
Expenses				
Amounts paid to members (anniversaries and social benefits)	5 320		5 320	
Amounts paid to members (retirement age)	161 065		161 065	
Amounts paid to members (promotion of works) - Session 2018		61 750	61 750	
Amounts paid to members (promotion of works) - Session 2019		321 000	321 000	
Amounts paid to Commission meetings – Session 2018		3 200	3 200	
Amounts paid to Commission meetings – Session 2019		6 920	6 920	
Amounts paid for sociological study		22 040	22 040	
Total expenses	166 385	414 910	581 295	
Balance on 31.12.2019 (I+II+III)	218 301	697 326	915 627 I, without VAT	
	The General Assembly in June 2017 Amounts recovered from the reserve Total revenues Expenses Amounts paid to members (anniversaries and social benefits) Amounts paid to members (retirement age) Amounts paid to members (promotion of works) - Session 2018 Amounts paid to members (promotion of works) - Session 2019 Amounts paid to Commission meetings – Session 2018 Amounts paid to Commission meetings – Session 2019 Amounts paid to Sociological study Total expenses	From concerts 2018 by resolution of The General Assembly in June 201724 046Amounts recovered from the reserve234 684 Expenses 234 684 Expenses 161 065Amounts paid to members (anniversaries and social benefits)5 320Amounts paid to members (retirement age)161 065Amounts paid to members (promotion of works) - Session 2018161 065Amounts paid to members (promotion of works) - Session 2019166 385Amounts paid to Commission meetings - Session 2019166 385Balance on 31.12.2019 (I+II+III)218 301	From concerts 2018 by resolution of The General Assembly in June 201724 04624 046Amounts recovered from the reserve180 000Total revenues234 684414 684Expenses234 684414 684Expenses5 320Amounts paid to members (anniversaries and social benefits)5 320Amounts paid to members (retirement age)161 065Amounts paid to members (promotion of works) - Session 201861 750Amounts paid to members (promotion of works) - Session 2019321 000Amounts paid to Commission meetings - Session 20183 200Amounts paid to Commission meetings - Session 20196 920Amounts paid for sociological study22 040Total expenses166 385414 910Balance on 31.12.2019 (I+II+III)218 301697 326	From retransmission14 98414 98429 968From concerts 2018 by resolution of The General Assembly in June 201724 04624 04648 092Amounts recovered from the reserve180 000180 000Total revenues234 684414 684649 368Expenses5 3205 320Amounts paid to members (anniversaries and social benefits)5 3205 320Amounts paid to members (retirement age)161 065161 065Amounts paid to members (promotion of works) - Session 2018321 000321 000Amounts paid to Commission meetings - Session 20193 2003 200Amounts paid to Commission meetings - Session 20196 9206 920Amounts paid for sociological study22 04022 040Total expenses166 385414 910581 295



We keep dreaming!